


# Product and delivery

Make sure everyone knows their responsibilities.

If a team member does not have a basic understanding already, help them get started with accessibility.




service-manual.nhs.uk/accessibility



## User research

Involve people with access needs at every stage.

Understand participants' needs beforehand and make your sessions accessible on the day.






#### Content

Write content that's inclusive and easy to understand.

Use alternative text for images in content – and use captions to complement alt-text.

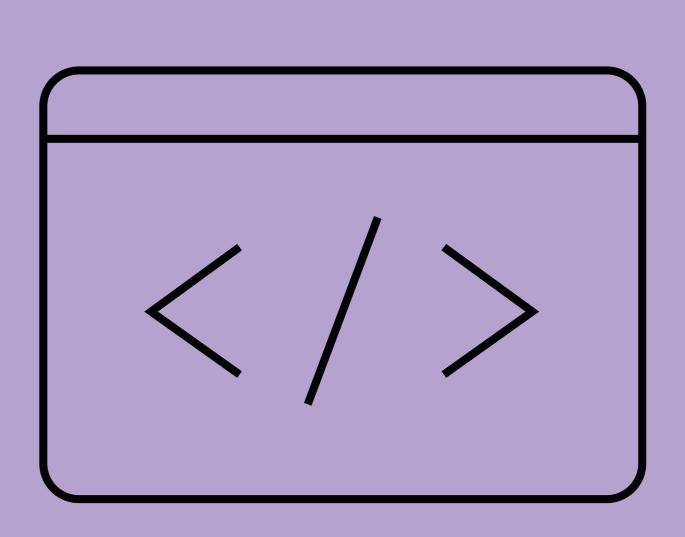




#### Development

Check keyboard accessibility – start with the correct HTML for links, buttons and form controls.

Use ARIA patterns to let people who use assistive tech know what's going on.

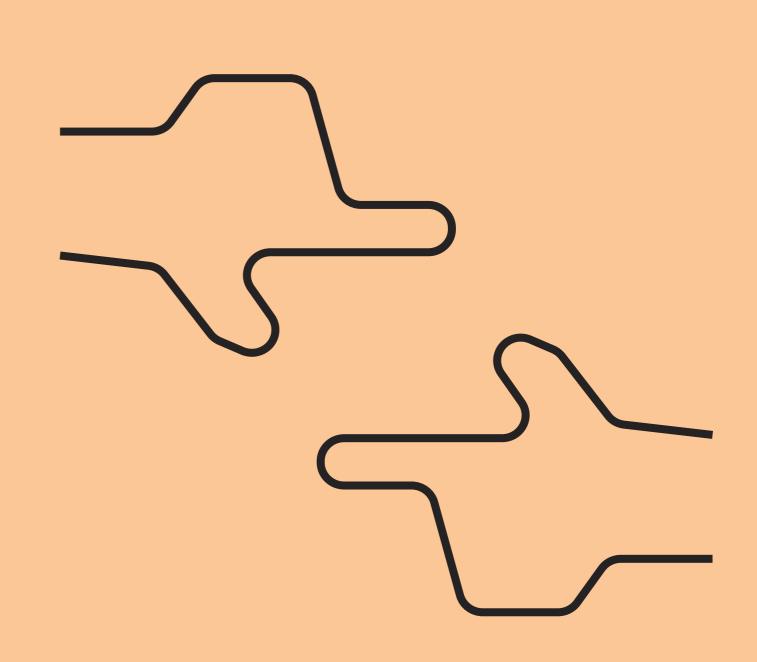




### Design

Use headings correctly, define focus styles, and build with tested, accessible components.

Check colour contrast meets at least level AA and aim for AAA where possible.





#### Testing

Learn about accessibility before you start.

Do 3 kinds of tests: test with people with access needs, do automated tests, and manual testing with guidelines.